

# **PULSE Freestanding Tub**

Model # PT-1003, PT-1003-150

**Specification Sheet** 

297 Anna St. | Watsonville, CA 95076 831.724.7300 www.PulseShowerSpas.com



#### **TECHNICAL INFORMATION**

- Installation: Freestanding
- Color: Polished White Acrylic
- Max Weight: 1102.31LBS (500kg)
- Drain Location: Center

# PT-1003

- Product Weight: 90 lbsWater Capacity: 68.16 gal
- Box Dims: 69"x33.5"x25"

#### PT-1003-150

- Product Weight: 84 lbs
- Water Capacity: 56 gal
- Box Dims: 61"x31.5"x25"

### PRODUCT FEATURES

- 100% polished white acrylic material
- Bathtub with waste/overflow
- Integral Slotted overflow allows for deep soaking

### NOTES

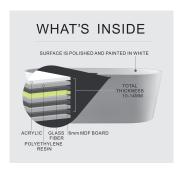
- Measure your actual product for rough-in details
- Install this product according to the installation instructions
- Allow for 3" (76mm) diameter of clearance around the drain pipe on finished floor material to prevent drain body interference during installation
- · Drain sold separately

#### CODE/STANDARDS

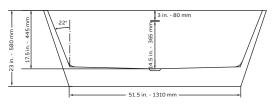
cUPC Approved

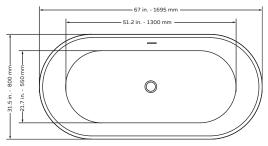
# WARRANTY

• 5 Years




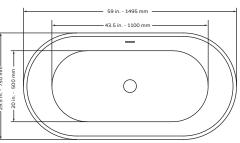
PT-1003





PT-1003-150





POP-UP DRAIN

